CS 102 Computer Architecture

Lecture 3: Introduction to C, Part II

Instructor: Sören Schwertfeger

http://shtech.org/courses/ca/

School of Information Science and Technology SIST

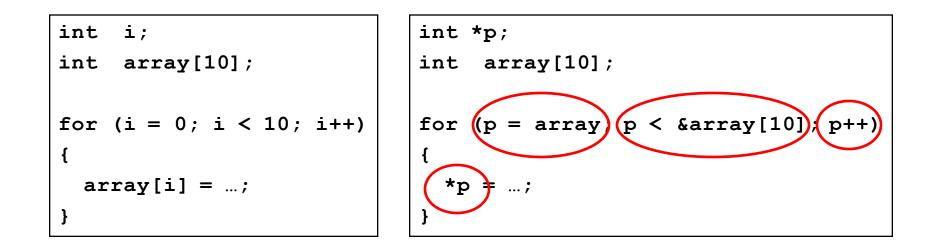
ShanghaiTech University

Slides based on UC Berkley's CS61C

Review, Last Lecture

- Pointers are abstraction of machine memory addresses
- Pointer variables are held in memory, and pointer values are just numbers that can be manipulated by software
- In C, close relationship between array names and pointers
- Pointers know the type of the object they point to (except void *)
- Pointers are powerful but potentially dangerous

Arrays and Pointers



These code sequences have the same effect!

Quiz:

```
int x[] = { 2, 4, 6, 8, 10 };
int *p = x;
int **pp = &p;
(*pp)++;
(*(*pp))++;
printf("%d\n", *p);
```

Result is:

- A: 2
- B: 3
- C: 4
- D: 5

E: None of the above

C Strings

- String in C is just an array of characters
 char string[] = "abc";
- How do you tell how long a string is?
 - Last character is followed by a 0 byte (aka "null terminator")

```
int strlen(char s[])
{
    int n = 0;
    while (s[n] != 0) n++;
    return n;
}
```

Concise strlen()

```
int strlen(char *s)
{
    char *p = s;
    while (*p++)
        ; /* Null body of while */
    return (p - s - 1);
}
```

What happens if there is no zero character at end of string?

Point past end of array?

 Array size n; want to access from 0 to n-1, but test for exit by comparing to address one element past the array

int ar[10], *p, *q, sum = 0;

- Is this legal?

• C defines that one element past end of array must be a valid address, i.e., not cause an error

Valid Pointer Arithmetic

- Add an integer to a pointer.
- Subtract 2 pointers (in the same array)
- Compare pointers (<, <=, ==, !=, >, >=)
- Compare pointer to NULL (indicates that the pointer points to nothing)

Everything else illegal since makes no sense:

- adding two pointers
- multiplying pointers
- subtract pointer from integer

Arguments in main()

- To get arguments to the main function, use:
 int main(int argc, char *argv[])
- What does this mean?
 - argc contains the number of strings on the command line (the executable counts as one, plus one for each argument). Here argc is 2:

unix% sort myFile

argv is a *pointer* to an array containing the arguments as strings

Example

- foo hello 87
- argc = 3 /* number arguments */
- argv[0] = "foo", argv[1] = "hello", argv[2] = "87"

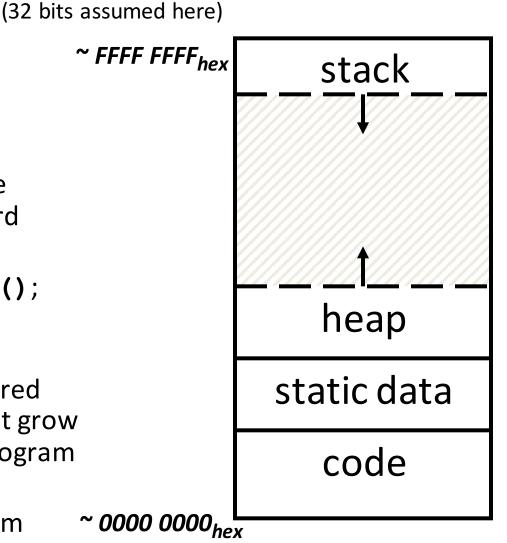
Array of pointers to strings

C Memory Management

- How does the C compiler determine where to put all the variables in machine's memory?
- How to create dynamically sized objects?
- To simplify discussion, we assume one program runs at a time, with access to all of memory.
- Later, we'll discuss virtual memory, which lets multiple programs all run at same time, each thinking they own all of memory.

C Memory Management

- Program's address space contains 4 regions:
 - stack: local variables inside functions, grows downward
 - heap: space requested for dynamic data via malloc(); resizes dynamically, grows upward
 - static data: variables declared outside functions, does not grow or shrink. Loaded when program starts, can be modified.
 - code: loaded when program starts, does not change



Memory Address

Where are Variables Allocated?

- If declared outside a function, allocated in "static" storage
- If declared inside function, allocated on the "stack" and freed when function returns
 - main() is treated like a function

```
int myGlobal;
main() {
    int myTemp;
}
```

The Stack

- Every time a function is called, a new frame is allocated on the stack
- Stack frame includes:
 - Return address (who called me?)
 - Arguments
 - Space for local variables
- Stack frames contiguous blocks of memory; stack pointer indicates start of stack frame
- When function ends, stack frame is tossed off the stack; frees memory for future stack frames
- We'll cover details later for MIPS processor

Stack Pointer →

<pre>fooB() { fooC(); fooC() { fooD();</pre>	-		
fooA frame			
fooB frame			
fooC frame			
fooD frame			

▼

fooA() { fooB(); }

Stack Animation

stack Last In, First Out (LIFO) data structure main () Stack Pointer { a(0); grows } void a (int m) down { b(1); void b (int n) { c(2); void c (int o) { d(3); void d (int p)

Managing the Heap

C supports five functions for heap management:

- malloc() allocate a block of uninitialized memory
- **calloc()** allocate a block of zeroed memory
- **free**() free previously allocated block of memory
- **realloc()** change size of previously allocated block
 - careful it might move!

Malloc()

- void *malloc(size_t n):
 - Allocate a block of uninitialized memory
 - NOTE: Subsequent calls might not yield blocks in contiguous addresses
 - n is an integer, indicating size of allocated memory block in bytes
 - size_t is an unsigned integer type big enough to "count" memory bytes
 - **sizeof** returns size of given type in bytes, produces more portable code
 - Returns void* pointer to block; NULL return indicates no more memory
 - Think of pointer as a *handle* that describes the allocated block of memory; Additional control information stored in the heap around the allocated block!

```
"Cast" operation, changes type of a variable.
Examples:
    Here changes (void *) to (int *)
    int *ip;
    ip = (int *) malloc(sizeof(int));
```

```
typedef struct { ... } TreeNode;
TreeNode *tp = (TreeNode *) malloc(sizeof(TreeNode));
```

Managing the Heap

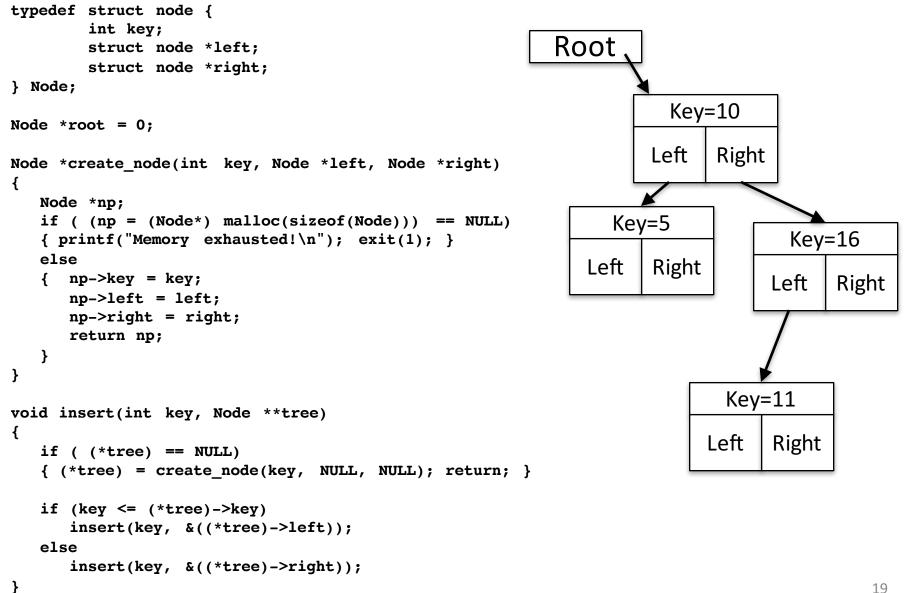
- void free(void *p):
 - Releases memory allocated by malloc()
 - p is pointer containing the address *originally* returned by **malloc()**

```
int *ip;
ip = (int *) malloc(sizeof(int));
.....
free((void*) ip); /* Can you free(ip) after ip++ ? */
typedef struct {... } TreeNode;
TreeNode *tp = (TreeNode *) malloc(sizeof(TreeNode));
....
free((void *) tp);
- When insufficient free memory, malloc() returns NULL pointer; Check for it!
if ((ip = (int *) malloc(sizeof(int))) == NULL) {
    printf("\nMemory is FULL\n");
    exit(1); /* Crash and burn! */
```

```
}
```

When you free memory, you must be sure that you pass the original address returned from malloc() to free(); Otherwise, system exception (or worse)!

Using Dynamic Memory



Observations

- Code, Static storage are easy: they never grow or shrink
- Stack space is relatively easy: stack frames are created and destroyed in last-in, first-out (LIFO) order
- Managing the heap is tricky: memory can be allocated / deallocated at any time

Question!

```
int x = 2;
int result;
int foo(int n)
{    int y;
    if (n <= 0) { printf("End case!\n"); return 0; }
    else
    { y = n + foo(n-x);
       return y;
    }
}
result = foo(10);
```

Right after the **printf** executes but before the **return 0**, how many copies of **x** and **y** are there allocated in memory?

```
A: #x = 1, #y = 1
B: #x = 1, #y = 5
C: #x = 5, #y = 1
D: #x = 1, #y = 6
E: #x = 6, #y = 6
```

Administrivia

- OH started use when you need help!
- Questions regarding HW1?
- HW2 will be posted next Monday.

How are Malloc/Free implemented?

- Underlying operating system allows **malloc** library to ask for large blocks of memory to use in heap (e.g., using Unix **sbrk()** call)
- C standard malloc library creates data structure inside unused portions to track free space

Simple Slow Malloc Implementation

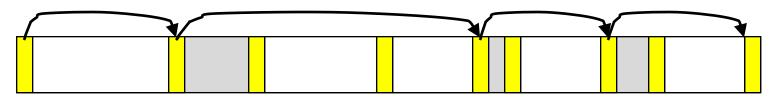
Initial Empty Heap space from Operating System

Free Space

Malloc library creates linked list of empty blocks (one block initially)



First allocation chews up space from start of free space



After many mallocs and frees, have potentially long linked list of odd-sized blocks Frees link block back onto linked list – might merge with neighboring free space

Faster malloc implementations

- Keep separate pools of blocks for different sized objects
- "Buddy allocators" always round up to powerof-2 sized chunks to simplify finding correct size and merging neighboring blocks:

Power-of-2 "Buddy Allocator"

free			
used			
		· ·	

Malloc Implementations

- All provide the same library interface, but can have radically different implementations
- Uses headers at start of allocated blocks and space in unallocated memory to hold malloc's internal data structures
- Rely on programmer remembering to free with same pointer returned by malloc
- Rely on programmer not messing with internal data structures accidentally!

Common Memory Problems

- Using uninitialized values
- Using memory that you don't own
 - Deallocated stack or heap variable
 - Out-of-bounds reference to stack or heap array
 - Using NULL or garbage data as a pointer
- Improper use of free/realloc by messing with the pointer handle returned by malloc/calloc
- Memory leaks (you allocated something you forgot to later free)

- What is wrong with this code?
- Using pointers beyond the range that had been malloc'd

-May look obvious, but what if mem refs had been result of pointer arithmetic that erroneously took them out of the allocated range?

```
int *ipr, *ipw;
void ReadMem() {
     int i, j;
     ipr = (*int) malloc(4 * sizeof(int));
      i = *(ipr - 1000); j = *(ipr + 1000);
     free(ipr);
   }
   void WriteMem() {
     ipw = (*int) malloc(5 * sizeof(int));
     *(ipw - 1000) = 0; *(ipw + 1000) = 0;
     free(ipw);
   }
```

• What is wrong with this code?

```
int *pi;
void foo() {
    pi = malloc(8*sizeof(int));
    ...
    free(pi);
}
void main() {
    pi = malloc(4*sizeof(int));
    foo();
    ...
}
```

• Memory leak: more mallocs than frees

```
int *pi;
void foo() {
  pi = malloc(8*sizeof(int));
  /* Allocate memory for pi */
  /* Oops, leaked the old memory pointed to by pi */
  free(pi); /* foo() is done with pi, so free it */
}
void main() {
  pi = malloc(4*sizeof(int));
  foo(); /* Memory leak: foo leaks it */
}
```

• What is wrong with this code?

```
int *plk = NULL;
void genPLK() {
    plk = malloc(2 * sizeof(int));
    ... ...
    plk++;
}
```

 Potential memory leak – handle has been changed, do you still have copy of it that can correctly be used in a later free?

```
int *plk = NULL;
void genPLK() {
    plk = malloc(2 * sizeof(int));
    ... ...
    plk++;
}
```

• What is wrong with this code?

```
void FreeMemX() {
    int fnh = 0;
    free(&fnh);
}
void FreeMemY() {
    int *fum = malloc(4 * sizeof(int));
    free(fum+1);
    free(fum);
    free(fum);
}
```

 Can't free non-heap memory; Can't free memory that hasn't been allocated

```
void FreeMemX() {
    int fnh = 0;
    free(&fnh);
}
void FreeMemY() {
    int *fum = malloc(4 * sizeof(int));
    free(fum+1);
    free(fum);
    free(fum);
}
```

Using Memory You Haven't Allocated

• What is wrong with this code?

```
void StringManipulate() {
   const char *name = "Safety Critical";
   char *str = malloc(10);
   strncpy(str, name, 10);
   str[10] = '\0';
   printf("%s\n", str);
}
```

Using Memory You Haven't Allocated

• Reference beyond array bounds

```
void StringManipulate() {
   const char *name = "Safety Critical";
   char *str = malloc(10);
   strncpy(str, name, 10);
   str[10] = '\0';
   /* Write Beyond Array Bounds */
   printf("%s\n", str);
   /* Read Beyond Array Bounds */
```

• What's wrong with this code?

}

```
char *append(const char* s1, const char *s2) {
  const int MAXSIZE = 128;
  char result[128];
  int i=0, j=0;
  for (j=0; i<MAXSIZE-1 && j<strlen(s1); i++,j++) {</pre>
   result[i] = s1[j];
  }
  for (j=0; i<MAXSIZE-1 && j<strlen(s2); i++,j++) {</pre>
   result[i] = s2[j];
  }
  result[++i] = ' \setminus 0';
  return result;
```

Beyond stack read/write

```
char *append(const char* s1, const char *s2) {
  const int MAXSIZE = 128;
                                 result is a local array name –
  char result[128]; ____
                                      stack memory allocated
  int i=0, j=0;
  for (j=0; i<MAXSIZE-1 && j<strlen(s1); i++,j++) {</pre>
   result[i] = s1[j];
  }
  for (j=0; i<MAXSIZE-1 && j<strlen(s2); i++,j++) {</pre>
   result[i] = s2[j];
  }
  result[++i] = ' \setminus 0';
  return result;
                                Function returns pointer to stack
}
                                 memory – won't be valid after
                                      function returns
```

• What is wrong with this code?

```
typedef struct node {
    struct node* next;
    int val;
    Node;
    int findLastNodeValue(Node* head) {
        while (head->next != NULL) {
    }
}
```

```
head = head->next;
```

```
}
return head->val;
```

}

• Following a NULL pointer to mem addr 0!

```
typedef struct node {
      struct node* next;
      int val;
   } Node;
   int findLastNodeValue(Node* head) {
      while (head->next != NULL) {
           head = head->next;
       }
      return head->val;
```

}

Managing the Heap

- realloc(p,size):
 - Resize a previously allocated block at p to a new size
 - If p is NULL, then realloc behaves like malloc
 - If size is 0, then realloc behaves like free, deallocating the block from the heap
 - Returns new address of the memory block; NOTE: it is likely to have moved!

E.g.: allocate an array of 10 elements, expand to 20 elements later

```
int *ip;
ip = (int *) malloc(10*sizeof(int));
/* always check for ip == NULL */
......
ip = (int *) realloc(ip,20*sizeof(int));
/* always check for ip == NULL */
/* contents of first 10 elements retained */
.....
realloc(ip,0); /* identical to free(ip) */
```

• What is wrong with this code?

```
int* init_array(int *ptr, int new_size) {
   ptr = realloc(ptr, new_size*sizeof(int));
   memset(ptr, 0, new_size*sizeof(int));
   return ptr;
}
```

```
int* fill_fibonacci(int *fib, int size) {
    int i;
    init_array(fib, size);
    /* fib[0] = 0; */ fib[1] = 1;
    for (i=2; i<size; i++)
      fib[i] = fib[i-1] + fib[i-2];
    return fib;
}</pre>
```

• Improper matched usage of mem handles

}

int* init array(int *ptr, int new size) { ptr = realloc(ptr, new size*sizeof(int)); memset(ptr, 0, new size*sizeof(int)); return ptr; } Remember: realloc may move entire block int* fill fibonacci(int *fib, int size) { int i; /* oops, forgot: fib = */ init array(fib, size); /* fib[0] = 0; */ fib[1] = 1; for (i=2; i<size; i++)</pre> What if array is moved to fib[i] = fib[i-1] + fib[i-2];new location? return fib;

And In Conclusion, ...

- All data is in memory
 - Each memory location has an address to use to refer to it and a value stored in it
- Pointer is a C version (abstraction) of a data address
 - * "follows" a pointer to its value
 - & gets the address of a value
 - Arrays and strings are implemented as variations on pointers
- C is an efficient language, but leaves safety to the programmer
 - Variables not automatically initialized
 - Use pointers with care: they are a common source of bugs in programs

And In Conclusion, ...

- Pointers are an abstraction of machine memory addresses
- Pointer variables are held in memory, and pointer values are just numbers that can be manipulated by software
- In C, close relationship between array names and pointers
- Pointers know the type of the object they point to (except void *)
- Pointers are powerful but potentially dangerous

And In Conclusion, ...

- C has three main memory segments in which to allocate data:
 - Static Data: Variables outside functions
 - Stack: Variables local to function
 - Heap: Objects explicitly malloc-ed/free-d.
- Heap data is biggest source of bugs in C code